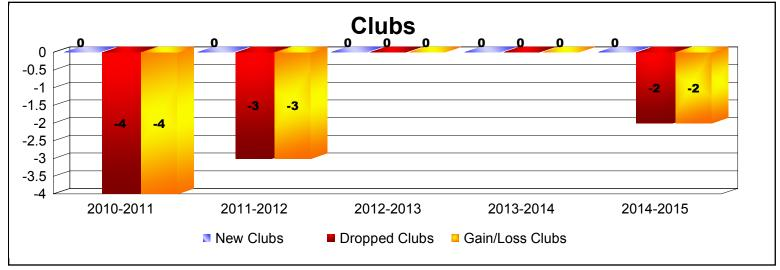
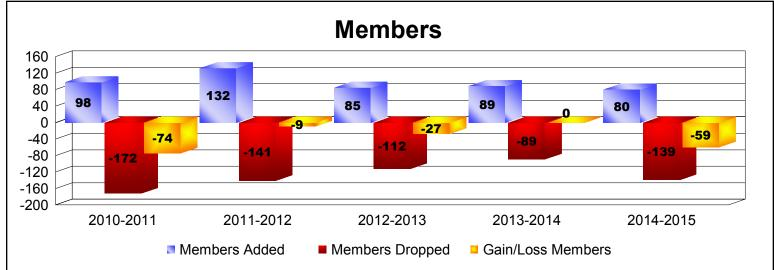
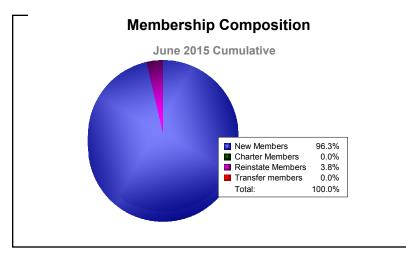
District 28 T

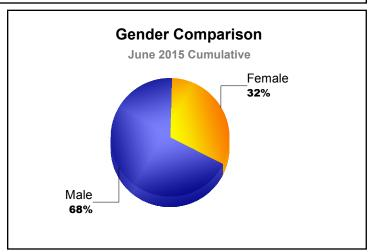
As of June 2015 Cumulative

Year	New Clubs	Dropped Clubs	Gain/ Loss Clubs	New Members	Charter Members	Reinstate Members	Transfer Members	Total Member Added	Total Members Dropped	Gain/ Loss Members
2010-2011	0	-4	-4	94	0	2	2	98	-172	-74
2011-2012	0	-3	-3	121	0	9	2	132	-141	-9
2012-2013	0	0	0	78	0	7	0	85	-112	-27
2013-2014	0	0	0	77	0	8	4	89	-89	0
2014-2015	0	-2	-2	77	0	3	0	80	-139	-59
Average	0	-2	-2	89	0	6	2	97	-131	-34









MBR0065 Page 1 of 1 7/23/2015 9:12:11AM